MAKING A COMMODE (POTTY CHAIR)

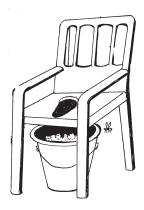
Counselling Card

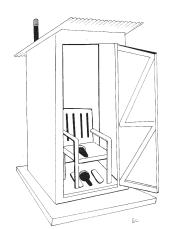


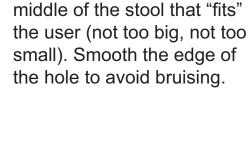
Make a wooden stool or chair.











Cut an oval hole in the



To use commode (potty chair):

put a bucket beneath the hole in the stool/chair

OR

put the stool/chair over the hole in the latrine.

Instructions adapted from "Making Adaptations Commode/Potty Chair," Hospice Africa (Uganda).





Counseling card 8: How to make a commode

Small doable actions for how to make a commode:

- 1. Make a wooden stool or chair.
- 2. Cut an oval hole in the middle of the stool that "fits" the user (not too big, not too small). Smooth the edge of the hole to avoid bruising.
- Photo 3 To use commode (potty chair):
 - Put a bucket beneath the hole in the stool/chair
 - Put the stool/chair over the hole in the latrine.